

LINDI JUMBO - FINAL PUSH TO PRODUCTION

June 2023

Disclaimer



IMPORTANT: YOU MUST READ THE FOLLOWING BEFORE CONTINUING

By reviewing or retaining these materials, or attending or participating in this Presentation, you acknowledge and represent that you have read, understood and accepted the terms of this "Important Notices and Disclaimer". The information in this Presentation does not purport to be all inclusive or to contain all information which a Recipient may require in evaluating a possible investment in the Company or that would be required in a prospectus or product disclosure statement or other offering document prepared in accordance with the requirements of Australian law or laws of any other jurisdiction. The Recipient acknowledges that circumstances may change, and the Presentation may become outdated as a result. The Presentation should be read in conjunction with the Company's other periodic and continuous disclosure announcements lodged with the Australian Securities Exchange, which are available at www.asx.com.au.

The information contained in this Presentation is not investment or financial product advice (nor tax, accounting or legal advice) and is not intended to be used for the basis of making an investment decision. The information contained in this Presentation has been prepared without taking into account the investment objectives, financial situation or particular needs of any particular person. Before making an investment decision, investors should consider the appropriateness of the information having regard to their own investment objectives, financial situation and needs and seek independent professional advice appropriate to their jurisdiction and circumstances.

While the information contained in the Presentation has been prepared in good faith, to the maximum extent permitted by law, neither Walkabout or any of its directors, officers, agents, employees or advisors give any representation or warranty, express or implied, as to the fairness, accuracy, completeness or correctness of the information, opinions and conclusions contained in this Presentation. Accordingly, to the maximum extent permitted by law, none of Walkabout, its directors, employees or agents, advisers, nor any other person accepts any liability whether direct or indirect, express or limited, contractual, tortuous, statutory or otherwise, in respect of, the accuracy or completeness of the information or for any of the opinions contained in this Presentation or for any errors, omissions or misstatements or for any loss, howsoever arising, from the use of this Presentation. An investment in Walkabout securities is subject to investment and other known and unknown risks, some of which are beyond the control of Walkabout or its directors. Walkabout does not guarantee any particular rate of return or the performance of Walkabout securities.

Past performance information given in this Presentation is given for illustrative purposes only and should not be relied upon as (and is not) an indication of future performance.

Forward looking Statements

This Presentation contains certain "forward looking statements". These can be identified by words such as ""may", "should", "anticipate", "believe", "intend", "estimate", "expect" and similar expressions. These forward-looking statements include all matters that are not historical facts. Forward looking statements are based on:

- assumptions regarding Walkabout's business strategies, plans and objectives of management for future operations and development and the environment that Walkabout will operate; and
- current views, expectations and beliefs as at the date they are expressed and which are subject to various risks and uncertainties and other factors many of which are beyond the control of Walkabout.

Competent Persons

Such forward looking statements involve known and unknown risks, uncertainties and other factors which because of their nature may cause the actual results or performance of Walkabout to be materially different from the results or performance expressed or implied by such forward looking statements.

Disclaimer



IMPORTANT: YOU MUST READ THE FOLLOWING BEFORE CONTINUING

Such forward looking statements are based on numerous assumptions regarding Walkabout's present and future business strategies and the political, regulatory and economic environment in which Walkabout will operate in the future, which may not be reasonable, and are not guarantees or predictions of future performance. No representation or warranty is made that any of these statements or forecasts (express or implied) will come to pass or that any forecast result will be achieved. Forward looking statements speak only as at the date of this Presentation and to the maximum extent permitted by law, Walkabout and its Related Parties disclaim any obligation or undertaking to release any updates or revisions to information to reflect any change in any of the information contained in this Presentation (including, any assumptions or expectations set out in this Presentation).

All figures in this Presentation are A\$ unless stated otherwise and all market shares are estimates only. A number of figures, amounts, percentages, estimates, calculations of value and fractions are subject to the effect of rounding. Accordingly, the actual calculations of these figures may differ from figures set out in this Presentation.

The information in this report that relates to Mineral Resources is based on and fairly represents information compiled by Mr Lauritz Barnes, (Consultant with Trepanier Pty Ltd), Mr Aidan Platel (Consultant with Platel Consulting Pty Ltd), Mr Andrew Cunningham (Director of Walkabout Resources Limited) and Ms Bianca Manzi (Bianca Manzi Consulting). Mr Barnes, Mr Platel, Mr Cunningham and Ms Manzi are members of the Australian Institute of Mining and Metallurgy and/or the Australian Institute of Geoscientists and have sufficient experience of relevance to the styles of mineralisation and types of deposits under consideration, and to the activities undertaken to qualify as Competent Persons as defined in the 2012 Edition of the Joint Ore Reserves Committee (JORC) Australasian Code for Reporting of Exploration Results, Mineral Resources and Ore Reserves. Specifically, Ms Manzi is the Competent Person for the geological database. Mr Barnes is the Competent Person for the resource estimation. Both Mr Platel and Mr Cunningham completed the site inspections. Mr Barnes, Mr Platel, Mr Cunningham and Ms. Manzi consent to the inclusion in this report of the matters based on their information in the form and context in which they appear.

The information in this report that relates to Exploration Results and Exploration Targets is based on and fairly represents information and supporting documentation prepared by Mr Andrew Cunningham (Director of Walkabout Resources Limited). Mr Cunningham is a member of the Australian Institute of Geoscientists and has sufficient experience of relevance to the styles of mineralisation and types of deposits under consideration, and to the activities undertaken to qualify as Competent Persons as defined in the 2012 Edition of the Joint Ore Reserves Committee (JORC) Australasian Code for Reporting of Exploration Results, Mineral Resources and Ore Reserves. Mr Cunningham consents to the inclusion in this report of the matters based on his information in the form and context in which they appear.

The information in this presentation that relates to Ore Reserves is based on and fairly represents information compiled by Mr Clive Brown (Principal Consultant (Mining), Bara International Ltd) and a fellow of the Southern African Institute of Mining and Metallurgy (FSAIMM). Mr Brown has sufficient experience in Ore Reserve estimation relevant to the style of mineralisation and type of deposit under consideration to qualify as a Competent Person as defined in the 2012 Edition of the "Australasian Code for Reporting of Mineral Resources and Ore Reserves".

The information in this report relates to the Metallurgical test work and results are based on information compiled by Dr Evan Kirby, a Competent Person who is a member of the Australian Institute of Mining and Metallurgy. Dr Kirby is a full-time employee of Metallurgical Management Services, a specialist metallurgical consultancy and an independent consultant to Walkabout Resources Ltd. Dr Kirby has sufficient experience that is relevant to the style of mineralogy and type of deposit under consideration and the typical beneficiation thereof. Dr Kirby consents to the inclusion in the report of matters based on his information in the form and context in which it appears.

The Company confirms that all material assumptions underpinning the production target and the forecast financial information derived from the production targets continue to apply and have not materially changed.

The Company confirms that there is no new information or data that materially affects the mineral resource estimate announced on 19 December 2018, and that all assumptions underpinning the estimate continue to apply and have not materially changed.

The Value Proposition



ATTRACTIVE SHORT-TERM RETURNS AND EXCITING GROWTH POTENTIAL

HIGHEST MARGIN GRAPHITE PROJECT IN DEVELOPMENT IN THE WORLD TO **PRODUCE + 40KTPA**

(Benchmark Minerals Intelligence, 2019)

COMPELLING **ECONOMICS, A** A LONG-LIFE **PROJECT & A VERY SHORT TIMELINE TO** FIRST **PRODUCTION**

ONE OF TWO MAJOR GRAPHITE PROJECTS IN CONSTRUCTION **GLOBALLY**

DERISKED WITH ALL APPROVALS, MAJOR CONTRACTS, **OFFTAKES IN** PLACE & CONSTRUCTION NEARING COMPLETION

~ 77% **GROUNDWORKS AND CIVILS** CONSTRUCTION COMPLETED. COMMISSIONING IN Q4 CY23.

OUTSTANDING LOW CAPEX **GROWTH POTENTIAL VIA SCALABLE PRODUCTION & DOWNSTREAM EXPANSION**

INVESTMENT DRIVERS

+24 YEAR ¹ **LIFE OF MINE**











Lindi Jumbo Differentiators



LOWEST COST, HIGHEST GRADE, HIGHEST MARGIN & CONSTRUCTION NEARING COMPLETION



MINERAL RESOURCE AND MINERALOGY

- ✓ HIGHEST ORE RESERVE GRADE ¹ OF ANY GRAPHITE PROJECT IN DEVELOPMENT – UNIQUE COMBINATION OF HIGH-GRADE AND LARGE FLAKE.
- ✓ SOUGHT AFTER HIGH-GRADE (SMALL SCALE, SMALLER CARBON FOOTPRINT & SUPERIOR PROJECT **ECONOMICS**)
- ✓ OUTSTANDING **METALLURGICAL CHARACTERISTICS** (EASE AND COST OF PROCESSING)




FINANCIAL DRIVERS

- ✓ LOWEST QUARTILE **DEVELOPMENT COSTS**
- ✓ LOWEST QUARTILE **OPERATIONAL COSTS**
- ✓ HIGHEST MARGIN OF ANY GRAPHITE PROJECT IN DEVELOPMENT GLOBALLY)²



LOCATION AND INFRASTRUCTURE

- ✓ PREMIUM GRAPHITE DISTRICT
- ✓ MATURE MINING JURISDICTION
- ✓ EXCELLENT INFRASTRUCTURE (ROADS, PORT FACILITIES, POWER, DEVELOPMENT)
- ✓ GRID POWER ON SITE



PREMIUM PRODUCT

- ✓ OUTSTANDING **PRODUCT MIX** (SUITABLE TO ENTIRE SPECTRUM OF END-USE)
- ✓ Largely skewed towards the larger flake SIZES - PREMIUM SALES PRICE
- ✓ EXCEPTIONAL **EXPANSION RATIOS**

¹ASX Announcement of 7 March 2019 – Updated DFS confirms standout graphite project

² Benchmark Minerals Intelligence, 2019

Graphite Market - Significant Shortfalls Looming



LINDI JUMBO ONE OF ONLY TWO MAJOR GRAPHITE PROJECTS UNDER CONSTRUCTION GLOBALLY



- More than 90 new graphite mines needed by 2035 to meet forecasted global shortage of 6.1M tonnes.¹
- US\$300 Billion of investment into new Giga factories announced.²
- There is a clear consensus amongst analysts across the globe that graphite is now one of the most, if not the most, important minerals in the EV battery metal race.
- Benchmark forecasts that there will be a deficit of nearly 2M tonnes of flake graphite by by the end of the decade.³
- Increase of 29% CAGR for electric vehicles and 41% CAGR for stationary energy storage forecasted over the next years.⁴
- All indications are that looming supply shortfalls will force graphite prices to rise

¹ Benchmark Mineral Intelligence. Battery raw materials, 6 September 2022

² Benchmark Mineral Intelligence, January 2023

³ The Assay - EV Manufacturers Racing to Sign Up Battery Metals Supplies, 28 June 2022

⁴BMI, McKinsey's Metal Mining Constraints on the Electric Mobility Horizon Report

Graphite Market - Critical Demand



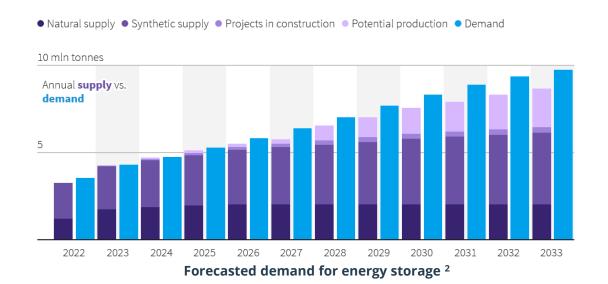
LINDI JUMBO COMING INTO PRODUCTION AT THE RIGHT TIME

MEDIUM TERM 2025-2035



Medium-term (2025–2035) criticality matrix ¹

- Graphite has been flagged as one of 12 critical materials in the short and medium within the energy sector (U.S. Department of Energy)¹
- Graphite critical in its importance to "green energy" and lack of current sustainable supply (increased demand in hydrogen electrolysers and energy storage).
- Lindi Jumbo is fully leveraged to increase in spot price & the premium for European and U.S. supply.
- Construction not keeping up with demand!



¹ US Department of Energy, Critical Materials assessment, May 2023

² Project Blue, Reuters, June 2023

Product Offtake Agreement



BINDING OFFTAKE AND MARKETING AGREEMENT - WOGEN PACIFIC LIMITED



- ✓ 100% of all exported graphite from Tanzania for an initial **5 YEAR TERM** (renewable).
- ✓ PRICING achieved market price less commission and distribution costs.
- ✓ Access to a **US\$3.2M WORKING CAPITAL** facility upon loading of ship.
- ✓ **EXISTING OFFTAKE AGREEMENTS** IN PLACE & to be renegotiated under the current Wogen agreement.
- ✓ Wogen is a specialist trading company handling a wide array of speciality metals and minerals including ores and concentrates, metals and oxides, ferro alloys, mineral sands and rare earths.
- ✓ Wogen has a strong presence in Asia, Europe and the USA which includes significant logistics infrastructure, buying networks and industry relationships (currently in discussions with various parties in Europe).

Construction Funding Requirements



APPROXIMATELY 85% OF CAPEX INCURRED

CAPEX LEFT TO INCUR

Civils and Earthworks ~ \$1.3m

Jinpeng ~ \$1.2m

Indirects ~ \$150k/month

Other ~ \$1m

KEY COMPONENTS OF CONSTRUCTION

- **EQUIPMENT:** ~90% of all mechanical equipment on site.
- Last shipment with critical equipment planned to leave China by mid-August
- STOCKPILE: of ~19,000t of graphite ore (One months Plant Feed & ~3,400t of contained graphite). Stockpile to be significantly enlarged before production.
- **GRID POWER:** completed to site and ready to connect once the transformers are on site.









TIMELINE TO PRODUCTION



2024

FIRST QUARTER

			23	
Schedule Milestones	FIRST QUARTER	SECOND QUARTER	THIRD QUARTER	FOURTH QUARTER
Manufacturing and Procurement				
Civils - Process Plant				
Shipping	Tunning in			
Mechanical Installation - Process Plant	ninanininininininininininininininininin			ann I
Electrical Installation - Process Plant				
Construction - TSF				
Shared Infrastructure	mmmmm			unumin .
Ory Commissioning				
Wet Commissioning	19/1		A A STATE OF THE S	Tuni Inn
Camp Construction			unimun	
First Concentrate Delivery		* 7	- mmmm	

Operational Readiness and Outlook Priorities



COMPLETE CONSTRUCTION - COMMISSION PLANT - PRODUCTION - SALES

3-Year mine plan 1

- ~ 42% reduction in waste rock mining
- ~24% reduction in total tonnes mined

Contracts and onboarding – In play and due for completion pre-commissioning

Commissioning – two months scheduled for dry and wet commissioning (stockpile in place)

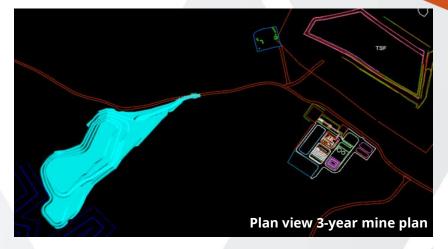
Ramp-up

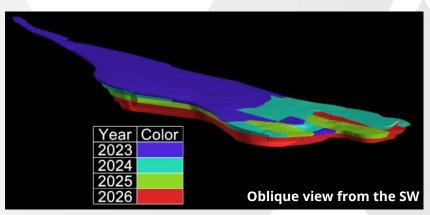
- Capacity ramp-up over 4 months
- Recovery ramp-up over 12 months

Minimal exploration planned before free cash flow

Retire high yield debt before equity distributions

Invest in growth as free cash flow allows





¹ See ASX Announcements of 26 May & 14 June 2023.

Gemcorp Debt Funding

DEBT TO SEE LINDI JUMBO THROUGH TO PRODUCTION



- Tranche A US\$20 million senior secured debt facility
- Tranche B US\$5 million unsecured standby facility
- 3 years with interest to be set at secured overnight financing rates (SOFR), currently 4.5% plus a high yield margin
- a proportion of free cash flow after tax and debt servicing (3-year period)
- Extensive senior security over all the assets of the project and the Company's subsidiaries

- Due diligence COMPLETE: Technical, tax, legal, environmental & social, marketing
- Gemcorp Investment Committee approval 2
- Documentation being finalised as a pre-requisite for drawdown
- 1st Debt repayment scheduled for end of Q3 2024











¹ See ASX Announcements of 28 March 2023

² See ASX Announcements of 14 June 2023

Appendices

- i. DFS Summary
- ii. Mineral Resource and Ore Reserve
- iii. Logistics and Infrastructure
- iv. Growth opportunities

DFS Compelling Economics

DFS OUTCOMES	ANNUAL AVERAGES	LOM TOTAL (2019 BASE CASE)	UNITS
Revenue		1445	US\$m
Operating Costs (FOB Mtwara)		347	US\$/t
Capital Cost (Initial)		27.8	US\$m
EBITDA	44.3	1070	US\$m
WKT Free Cash	26.5	610	US\$m
Pre-Tax NPV ¹⁰		325	US\$m
Pre-Tax IRR		142	%
Post-Tax NPV ¹⁰		197	US\$m
Post-Tax IRR		119	%
Payback Period		<24	Mths

2017 TANZANIAN LEGISLATIVE CHANGES FACTORED INTO MODEL		
Royalties	US\$ 41	
Taxes Paid	US\$ 312	
TZ Government Dividend	US\$ 118	
Total to Tanzania	US\$ 472	

ASX Announcement of 7 March 2019 - Updated DFS confirms standout graphite project





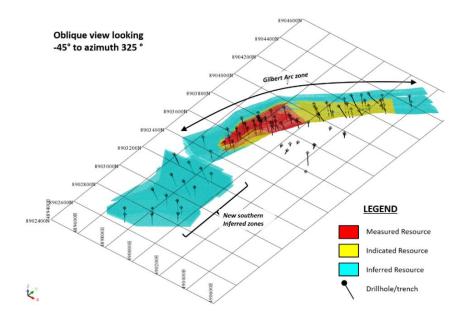




Mineral Resource and Ore Reserve

ORE RESERVE				
CATEGORY	TONNES (MILLION)	TGC %	CONTAINED GRAPHITE (T)	
Proven Ore Reserves	2.5	19.3	489,000	
Probable Ore Reserves	1.8	16.7	498,000	
Total Ore Reserves	5.5	17.9	987,000	

JORC MINERAL RESOURCE				
CATEGORY	TONNES (MILLION)	TGC %	CONTAINED GRAPHITE (T)	
Measured	6.5	12.1	781,800	
Indicated	8.4	10.5	887,300	
Inferred	26.9	10.5	2,837,600	
Total Resource	41.8	10.8	4,506,700	





Logistics and Infrastructure

ROADS, PORTS & INFRASTRUCTURE

Good road network – last 60km currently being upgraded (~ 80% completed).

200km from the port of Mtwara and 460km from the port of Dar Es Salaam. The port is currently operating at \sim 20% of the 1 Mtpa capacity.

Rapid development in local district – schools, banks, hospitals etc.

Mtwara Development Corridor Recent Regional Infrastructure Recent Developments:

- Mnazi Bay gas fields, Dar es Salaam Natural Gas Pipeline (MDNGP), Mtwara Thermal Power Station (18MW), Mtwara Port Expansion Project.

POWER

4.5 MW Grid power completed to site on a dedicated powerline.

Ample spinning reserve available in southern grid circuit.

Planned new 300MW (CCGT) power plant funded by Japan International Cooperation Agency (JICA)

WATER

To be sourced from existing fully developed borefield. All subsurface hydrological studies completed.

Recirculation of all water used in the processing plant.

Dam to be built on the Matabarale stream once in production.



Growth Opportunities

UPSTREAM AND DOWNSTREAM GROWTH POTENTIAL

Potential quantity/quality of the quoted Exploration Target outside of the Mineral Resource Area is conceptual in nature as there has been insufficient exploration to define a Mineral Resource. It is uncertain if further exploration will result in the determination of a Mineral Resource over any of the additional target areas.

It should not be expected that the quality of the Exploration Targets is equivalent to that of Mineral Resources. Exploration targets could be tested with future exploration activities in alignment with the company's exploration and business strategy.

The targeting within the tenement package was thus restricted to the areas covered by the VTEM survey and was only focused on where the Company has hard evidence of high-grade graphite occurrences (> 15% TGC) through surface mapping and sampling

(¹See ASX Announcements of, ²7 March 2019 and ³28 February 2019).

RESOURCE EXPANSION

Exploration Target of **72 to 172 Mt @ 8-10 % TGC**^{1&2}

EXCESS PROCESSING CAPACITY

No Capex ~ 10KTPA Low Capex ~ 20KTPA

RESOURCE CONVERSION

Resource to Reserve ~ 36mt³

LOW-GRADE STOCKPILE PROCESSING

~ 8mt of low-grade stockpiles at 6% TGC over LOM²

DOWNSTREAM OPTIONS

Expandable Plant – Scoping Study Completed



45 Ventnor Avenue West Perth, 6005 Western Australia

E admin@wkt.com.au

T +61 08 9429 8874

ASX:WKT

